



# ► ACTION | FIT

Designed for ages 13+ and meets ASTM standards for outdoor fitness equipment.

### OUTDOOR FITNESS 101 4

Long life and healthy living are just a few of the benefits of outdoor fitness.

### CHOOSING OUTDOOR FITNESS 5

FIT FOR SUCCESS 6

WHAT TO CONSIDER 8

### **CREATE A FITNESS DESTINATION 10**

Complete your outdoor fitness park with shade, benches, bike racks, and other amenities to provide maximum functionality and use.

### PRODUCTS 12

- PACKAGES 12
- MUSCLE FITNESS 18
- CORE FITNESS 22
- AEROBIC FITNESS 23
- BALANCE 24
- FLEXIBILITY 25

**COLORS & WARRANTY 26** 

2 • ACTION FIT ..... 800.458.5872 

# **OUTDOOR** FITNESS 101

### **BETTER HEALTH, BETTER COMMUNITY**



#### **HEALTH BENEFITS**

- Builds lean muscle and aerobic fitness
- Reduces risk of cardiovascular disease
- Encourages socialization and motivation
- Boosts overall mental and physical health



#### **FACILITY BENEFITS**

- Encourages a wide variety of users
- Brings communities together in a healthy and positive environment
- Expands amenity offerings
- Recruits new patrons



### OUTDOOR **EXERCISE BENEFITS**

- Increases enjoyment of exercise
- Increases frequency of exercise
- Increases length of time spent exercising
- Provides a less intimidating atmosphere



#### APPROPRIATE SETTINGS

- Public parks
- Hotels
- Multi-family housing
- Fitness clubs
- Universities
- Senior centers
- Anywhere with space and people desiring a healthier lifestyle!

### THE ACTIONFIT DIFFERENCE





Our products are designed for users 13 and up, with the expectation that a well rounded workout includes the five key elements of fitness: Muscle, Core, Aerobic, Balance, and Flexibility.



Our parent company, PlayCore, provides an educational resource, "Outdoor Adult Fitness Parks Best Practices." When you choose ActionFit, you will receive exclusive access to these educational tools as well as the opportunity to achieve National Demonstration Site recognition.



Let us be your one stop shop! Not only can you work with us on your fitness park, but your sales representative can provide surfacing, shade, shelter, site amenities, and many other recreation necessities!



# **CHOOSING OUTDOOR FITNESS**

### FROM THE EXPERT



Gary Liguori, PhD, is a Fellow of the American College of Sports Medicine (ACSM) and Dean at the College of Health Sciences, University of Rhode Island.

Dr. Liquori believes that there are five elements of fitness critical for everyone in terms of overall wellness.

Aerobic Fitness: enables the heart and lungs to work at their optimum level.

Muscle Fitness: builds endurance and strength, regardless of the task or muscle strength, there is an equal emphasis to be fit from a muscular standpoint.

Core Fitness: provides whole-body stability, helps improve sport performance, and helps prevent injury.

Balance: promotes kinesthetic awareness.

Flexibility: promotes stability, coordination, and range of motion.

### FROM THE TRAINER

Tonya Martin, CI, CPT believes that having an outdoor fitness park is important because, "You get more than you do in a gym-it's a great way to get Vitamin D, boost serotonin, and improve overall mood and well-being."


In order to gain insights from a fitness trainer's perspective, we asked Tonya to develop a specialized workout utilizing ActionFit equipment for her weekly boot camp. Tonya's clients span multiple fitness levels, ages, and skills.

Watch Tonya's testimonial on ActionFit equipment by scanning the QR code or visiting our website.



4 ACTION FIT ...... 800.458.5872





# FIT FOR SUCCESS

By including equipment that offers the five elements of fitness, you can ensure your Outdoor Fitness Park provides a well-rounded fitness routine that promotes health improvement and wellness.



### **AEROBIC FITNESS**

Keeps heart and lungs functioning at optimum levels.



#### **MUSCLE FITNESS**

Builds endurance and strength, to perform challenging tasks.



#### **BALANCE**

Promotes kinesthetic awareness.



#### **FLEXIBILITY**

Promotes stability, coordination, and range of motion



#### **CORE FITNESS**

Stabilizes the body during movement.

### **BECOME A NATIONAL DEMONSTRATION SITE**

By including the five elements of fitness, your park qualifies to become a National Demonstration Site. This prestigious status is designated by PlayCore, UltraSite's parent company. Along with the National Demonstration Site recognition you also receive:



- Listing on the National Registry of Outdoor Fitness Parks
- Exclusive designation sign
- Permission to use National Demonstration Site Seal for marketing purposes
- Recognition letter and certificate
- A professional press release which will be sent to news agencies in your community to promote your leadership as an advocate for health

## **NEED HELP PLANNING?**

We've got you covered! PlayCore's Outdoor Adult Fitness Parks, Best Practices for Promoting Community Health by Increasing Physical Activity guide, provides the information needed to effectively advocate the benefits of outdoor fitness space in your community. This guide also contains meaningful descriptions and promotes best practices through community case studies. Request your free copy TODAY at www.actionfitoutdoors.com/contactus.













8 • ACTION FIT ...... 800.458.5872

# **WHAT** TO CONSIDER

ActionFit is designed for users 13 and up.

## SAFETY SURFACE OPTIONS



Safety Surfacing is a great addition to your fitness park! As you are choosing the products to include in your fitness park it is important to note that surfacing is now required (per ASTM F1292 and F3101-15). We have included a surfacing symbol (reference key below) for products that do require surfacing to comply with these new ASTM standards.

There are many options to choose from, please contact us and we will put you in touch with an expert that can help guide you in choosing the best surfacing solution for your area!



RUBBER



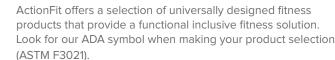




INTERLOCKING **GRASS** TURF TILES

LOOSE FILL

### ADA ACCESSIBLE (&)



### **KEY**





SURFACING REQUIRED

To comply with ASTM F1292 and F3101-15

ADA ACCESSIBLE

To comply with **ASTM F3021** 

### FITNESS FEATURES

#### MARINE GRADE SLIP RESISTANCE

Our FitTech stepping surfaces feature Marine Grade HDPE which increases the Static Coefficient of Friction (SCOF), reducing the risk of slips and falls.

#### RUBBER SPRING RESISTANCE

Featured on the FitTech strength equipment, the rubber spring resists the amount of force expended by the user. This allows users of various fitness levels to benefit from the product.

### **SIGNAGE**

All ActionFit products include instructional signage, whether a durable sticker found on the product, or via a freestanding sign, which includes step by step instructions, a muscle diagram indicating the muscles that are being worked, QR codes to access video tutorials, and user safety information (ASTM F1749).



### **MOUNTING OPTIONS**

ActionFit products are available with a choice of mounting options unless otherwise noted.



IN-GROUND MOUNT(S)



J-BOLT FOOTING (J)



SURFACE MOUNT (SM)

### FITTECH VS. TRADITIONAL

ActionFit consists of two unique product lines: FitTech, which offers a modern design solution, and Traditional: which brings a simplistic, stationary approach to fitness (reference pg. 26).

# **CONFIGURATIONS**







**PLAYGROUND SIGHTLINES** 

FITNESS TRAILS



FITNESS PARKS

FITNESS STATIONS

# **CREATE A FITNESS DESTINATION**


### **LOCATION:**

Location is key, be sure to position your fitness park in a central location that allows convenient access and provides a safe surrounding for comfort and ease of use.

### LAYOUT:

When determining the layout of your fitness park it is important to get advice from the experts. We would be happy to assist you with a product arrangement that promotes usability and meets the ASTM standards (if applicable).





### FITNESS:

It is very important to select products that work different muscle groups to ensure you are offering a well-rounded foundation for your community. (See pg. 7 for more information)

### **SITE AMENITIES:**

To make your fitness park more comfortable, be sure to add site amenities. Picnic Tables, Benches, Trash Receptacles, Bike Parking, and Water Fountains are practical additions to any fitness park and we can help— contact us for more information on any of these products.

### **SHADE & SHELTER:**

The outdoors provides a lot of great benefits, but it also exposes your patrons to harsh sunlight. Another great addition to your fitness park is to add functional shade options. Give us a call and we would be glad to include this in your project quote.

### **SURFACING:**

With the recent ASTM standards updates for surfacing requirements (see pg. 8), it is becoming more and more common in the fitness park setting. Be sure you understand these standards so that your park is compliant, and a safe place for your community to exercise.

### **PROGRAMMING:**

Ask your representative for a copy of the exclusive Outdoor Adult Fitness Parks, Best Practices for Promoting Community Health by Increasing Physical Activity—this educational tool was developed by PlayCore and provides a foundation of knowledge for those advocating for fitness parks.

### **RESOURCES:**

Let us make your project planning a breeze! Not only can we provide the fitness equipment, but we can be your source for surfacing, shade, site amenities and just about anything else you will need for your next recreation project.



10 ACTION FIT ...... 800.458.5872



# **SAVE BIG WITH PACKAGES**

"Everyone who has had the opportunity to use the fitness stations has remarked that they utilize the park more because of the opportunity to exercise more parts of their body."

Sandy Jenkins, Project Manager, City of San Antonio Parks

## **ENDURANCE COURSE**

UP307





- UP164 Cardio Walker
- **WP172** Plyometric Box (6")
- (8) **UP173** Plyometric Box (12")
- **UP174** Plyometric Box (18")
- **UP167** Captain's Chair

(\*\*) **UP168** Sit-Up / Back Extension

UP183 Horizontal Chin-Up

UP170 Leg Press

UP184 Push-Up Station

**UP177** Balance Board

## **TRAINING COURSE 2.0**

UP314







UP170 Leg Press

**UP167** Captain's Chair

UP177 Balance Board

UP164 Cardio Walker

CHUP191 Shoulder Rotator



# PERFORMANCE COURSE 2.0

UP312





**UP164** Cardio Walker

UP264 Step-Up Fitness Station

**UP177** Balance Board

C UP257 Knee Lift Station

UP255 Push-Up Station

UP261 Joint Use Chin-Up Bar

UP170 Leg Press

**UP262** Body Curl

**UP167** Captain's Chair













## **COMPACT COURSE**

**UP198** 



- Parallel Bar Station
- Chin-Up Station
- Sit-Up Station
- Body Curl Station



**ADULT FITNESS STATION UP198** Use Zone: 16'8" L x 19'3" W

## **TRADITIONAL COURSE 2.0**

UP313



- UP261 Joint Use Chin-Up Bar
- UP256 T-Bar Station
- UP265 Hurdle Station
- (B) UP254 Sit-Up Station
- CHUP257 Knee Lift Station
- UP251 Balance Beam



## **COMBINATION COURSE 2.0**

**UP315** 





UP164 Cardio Walker

UP189 Multi-Gym

(includes Horizontal Chin-Up, Chin-Up, Push-Up, and Plyometric Box)

**UP177** Balance Board

**UP254** Sit-Up Station

C UP257 Knee Lift Station



16 • HCTION FIT ...... 800.458.5872  **MUSCLE FITNESS** 



LAT PULL-DOWN UP165 Use Zone: 9'6" L x 10'6" W FITTECH




FITTECH

CHEST PRESS UP166 Use Zone: 9'7" L x 10'7" W FITTECH



LEG EXTENSION UP225 Use Zone: 8'2" L x 9'9" W FITTECH









### **CROSS TRAINING** FITNESS RACK UP230

Use Zone: 18'5" L x 14'5" W Available as in-ground mount only. FITTECH





## CHIN-UP(COMBINATION) UP226

Chin-Up (high) UP185 Chin-Up (low) UP227 Use Zone: 10'-11" L x 12'-4" W Available as in-ground mount only. FITTECH



# PUSH-UP (COMBINATION) UP222 CROSS TRAINING

Push-Up (high) UP172 Push-Up (low) UP184 Use Zone: 10'-11" x 12'-4" Available as in-ground mount only. FITTECH



HORIZONTAL CHIN-UP UP183 Use Zone: 10'4" L x 15'6" W

Available as in-ground mount only. FITTECH



# TRAPEZE RACK UP231

Use Zone: 17'7" L x 13'11" W Available as in-ground mount only. FITTECH



**COMBINATION HUB UP221** 

Use Zone: 21'3" L x 22'3" W

FITTECH

Available as in-ground mount only.

## MULTI-GYM UP189

Use Zone: 19'1" L x 23'9" W Available as in-ground mount only. FITTECH



## ROMAN CHAIR SQUAT UP232

Use Zone: 7'7" H x 10'6" W FITTECH



ADULT CLIMBING WALL UP233

Use Zone: 10'11" H x 9'6" W FITTECH

**MUSCLE FITNESS** 

\*Independent instructional signage and post not shown (UP197)



### LEG PRESS UP170

Use Zone: 9'0" L x 10'11" W FITTECH



### BENCH DIP UP253

TRADITIONAL

\*Independent instructional signage and post not shown (UP197)

Use Zone: 11'1" L x 15'7" W Available as in-ground mount only.



### JOINT USE PULL-UP UP261 Use Zone: 16'10" L x 9'0" W

Available as in-ground mount only.

TRADITIONAL



### PARALLEL BARS UP263

\*Independent instructional signage and post not shown (UP197)

Use Zone: 16' L x 8'8" W

Available as in-ground mount only. TRADITIONAL

HORIZONTAL CHIN-UP UP259

Available as in-ground mount only.

Use Zone: 14'1" L x 9'10" W

TRADITIONAL



### T-BAR UP256

\*Independent instructional signage and post not shown (UP197)

Use Zone: 10'6" L x 14'4" W

Available as in-ground mount only.

TRADITIONAL



### VAULT UP258

\*Independent instructional signage and post not shown (UP197)

Use Zone: 12' L x 15'6" W

Available as in-ground mount only.

TRADITIONAL



### PUSH-UP UP255

Use Zone: 18'1" L x 13'4" W

Available as in-ground mount only.


TRADITIONAL



# **OVERHEAD LADDER UP199**

Use Zone: 9' L X 18' W

FITTECH



**CHEST PRESS** (ACCESSIBLE) UP179 Use Zone: 10'1" L x 14'8" W

FITTECH

BENCH DIP UP253



### ASSISTED LEG PRESS UP356

Use Zone: 9' L x 11'9" W

FITTECH



LAT PULL-DOWN (ACCESSIBLE) UP180 Use Zone: 10'1" L x 14'2" W

FITTECH



**VERTICAL PRESS** (ACCESSIBLE) UP182 Use Zone: 10'1" L x 14'8" W

FITTECH



CHIN-UP (ACCESSIBLE) UP229 Use Zone: 6'-11" L x 12'-4" W FITTECH



**PARALLEL BARS** (ACCESSIBLE) UP220 Use Zone: 14'-0" L x 10'-8" W

FITTECH





### SIT-UP / BACK **EXTENSION UP168** 10'8" L x 13'3" W

Back Extension qualifies as flexibility.

FITTECH



### CAPTAIN'S CHAIR UP167 8'6" L x 10'7" W

FITTECH

\*Independent instructional signage and post not shown (UP197)

**BODY CURL UP262** 

9' L x 13'10" W

Available as in-ground mount only.

TRADITIONAL




### SIT-UP UP254

\*Independent instructional signage and post not shown (UP197)

8'8" L x 13'10" W

Available as in-ground mount only.

TRADITIONAL





# **AEROBIC FITNESS**



### CARDIO WALKER UP164

Use Zone: 9'7" L x 11'6" W FITTECH



### STEP-UP UP264

\*Independent instructional signage and post not shown (UP197)

Use Zone: 11'7" L x 13'2" W Available as in-ground mount only.

TRADITIONAL



### HURDLE UP265

**PLYOMETRIC BOX** 

6" **UP172** 12" **UP173** 

18" **UP174** 24" **UP175** 

and post not shown (UP197)

\*Independent instructional signage

Use Zone: 10'11" L x 10'11" W

Available as in-ground mount only.

\*Independent instructional signage and post not shown **(UP197)** 

Use Zone: 16'2" L x 19'2" W Available as in-ground mount only.

TRADITIONAL



\*Independent instructional signage and post not shown (UP197)

### RECUMBENT CYCLE UP215

Use Zone: 11'4" L x 9'10" W Available as in-ground mount only. FITTECH



## HAND CYCLE UP216

Use Zone: 10'9" L x 9'7" W Available as in-ground mount only. FITTECH



### LOG HOP UP250

\*Independent instructional signage and post not shown (UP197)

Use Zone: 12'11" L x 12'11" W Available as in-ground mount only.

TRADITIONAL



## HIGH JUMP UP252

Use Zone: 9'2" L x 14'10" W Available as in-ground mount only. TRADITIONAL



## HAND CYCLE (ACCESSIBLE) UP217

Use Zone: 9'10" L x 9'7" W Available as in-ground mount only. FITTECH

\*Independent instructional signage and post not shown (UP197)



BALANCE

### **BALANCE BOARD** UP177

\*Independent instructional signage and post not shown (UP197)

Use Zone: 10'5" L x 14'5" W

Available as J-bolt footing only.

FITTECH



### **BALANCE** PLANK UP176

\*Independent instructional signage and post not shown (UP197)

Use Zone: 12'11" L x 9'6" W

Available as in-ground mount only.

FITTECH



### **BALANCE** BEAM UP251

\*Independent instructional signage and post not shown (UP197)

Use Zone: 19'1" L x 9' W Available as in-ground

TRADITIONAL

mount only.



### **ASSISTED** STEP AROUND UP355

Use Zone: 12'11" L x 12'11" W

FITTECH





### ASSISTED STEP TRAINER UP353

\*Independent instructional signage and post not shown (UP197)

Use Zone: 15'2" L x 9'6" W

FITTECH





### ASSISTED BALANCE WALK UP352

\*Independent instructional signage and post not shown (UP197)

Use Zone: 15'2" L x 9'6" W

FITTECH



FLEXIBILITY

### **KNEE** LIFT UP257

Use Zone: 12'7" L x 7'7" W Available as in-ground

mount only. TRADITIONAL



# ROTATOR UP191

Use Zone: 10'3" L x 14'7" W FITTECH



SKILL TRAINER UP354

Use Zone: 13'2" L x 13'8" W FITTECH






\*Independent instructional signage and post not shown (UP197)

### **ASSISTED FUNCTIONAL TRAINER UP351**


\*Independent instructional signage and post not shown (UP197)

Use Zone: 15'3" L x 10'11" W FITTECH



# **FITTECH**

The FitTech line offers an intense design solution for high use areas where form and function matter. Users will appreciate the state-of-the art function of the rubber spring resistance which provides durable, long-wearing resistance for users of various skill levels.



### **COLORS**

Available in a modern metallic/black color scheme.



metallic



#### LIMITED 10-YEAR WARRANTY

Steel posts, stainless steel posts, welds, bars and metal accessories excluding cosmetic damage or defects.



#### LIMITED 5-YEAR WARRANTY

Stainless damper module, with the exclusion of cosmetic damage or defects.



#### LIMITED 2-YEAR WARRANTY

Bearings, damper, plastics, and rubber parts, with the exclusion of cosmetic damage or defects.

# **TRADITIONAL**

The Traditional line provides multipurpose stationary fitness equipment for the budget-conscious purchaser. Most products are versatile and can be used for multiple exercises. Users can continually change their routines, enabling a fresh approach to fitness at every visit to the outdoor fitness park.

To mix with the FitTech line, we suggest a metallic, black, and gray palette.

### **COLORS**

Available in a variety of colors to suite your specific needs.



### **DECK COLORS**









blue

red

|

brown

10 YEAR

#### LIMITED 10-YEAR WARRANTY

gray

Traditional fitness products, with the exclusion of cosmetic damage or defects.



